Workshop content overview

(ABRIDGED)



Workshop introduction

Overview included for high-level presentation content.

Introduction slide to workshop and LPC partnership lock-up.

Energy Evolution HS Workshop: A bird's-eye view

- Connect energy conservation to something students care about: Our environmental impact
- Encourage students to get mentally involved by thinking critically about energy, beyond lights and outlets.
- 3. Introduce TVA & power in our region.

Touch on TVA's original charge, highlighting the progress TVA and LPCs have made on their focus on energy, environment and economic development.

- 4. Show the environmental impact of using energy
- Introduce our energy sources, help students understand where energy comes from and explain our relationship to our region's natural resources.
- Use the power portfolio to highlight our progress toward greater sustainability through the introduction and use of carbon-free energy sources.

- Help students understand how they can reduce their individual environmental impact
- Explore energy-saving tips room by room.
- . Bust Energy Myths: Interactive elements: True or False

- Visualize how a kilowatt-hour is calculated
- 8. Empower students with the information they need to get started. introduce the take-home kit and lead them to the website to access resources throughout their journey.

- Help them understand
- Introduce our region's f



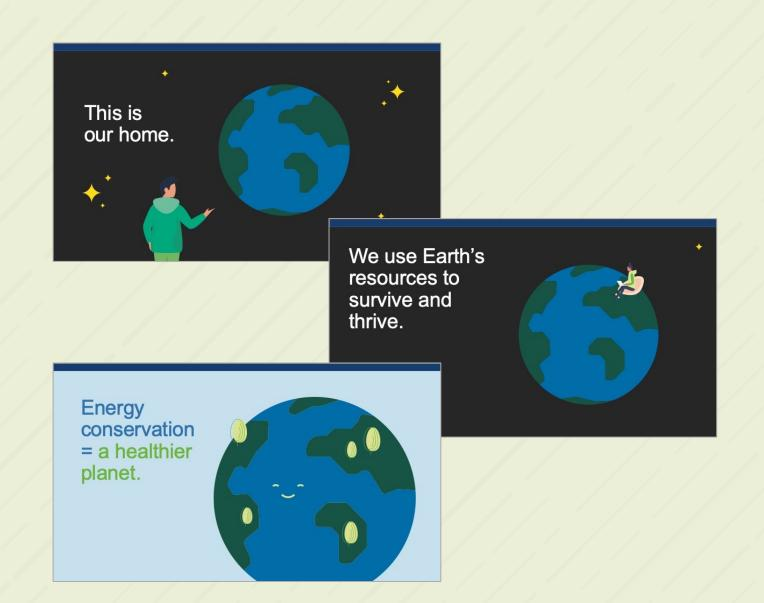
Plug into the energy evolution





Lead with our purpose.

Connect energy conservation to something students care about: reducing our environmental impact.



Orient and engage.

Encourage students to get mentally involved by thinking critically about energy, beyond lights and outlets.

Start a conversation by brainstorming ways we use energy.


(Slide with interactive element)



Introduce TVA and power in our region.

TVA's mission is to make life better for the people who live and work in the Tennessee Valley. We do this in three areas: Energy, Environment and Economic Development.

We're able to do all of this because of partnerships with local power companies.



TVA was created in 1933 to help our region recover from the Great



TVA partners with companies to supply energy to an area

W EnergyRig


covering 80,000 square miles.




Show the environmental impact of using energy.

Introduce our energy sources,
help students understand where energy
comes from and explain our relationship
to our region's natural resources.


(Slides with interactive element)

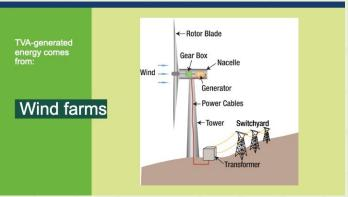






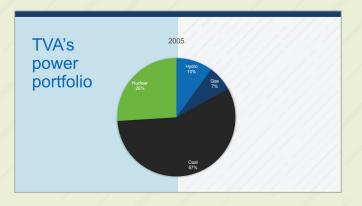


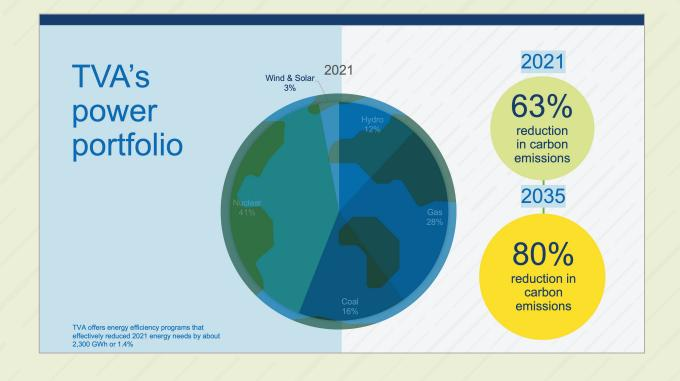




Show the environmental impact of using energy.

Use the power portfolio to highlight our progress toward greater sustainability through the introduction and use of carbon-free energy sources.

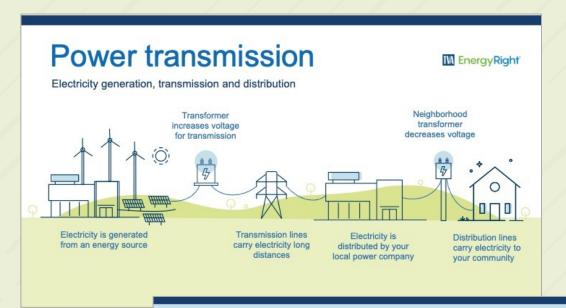





Expand their awareness about power.

Help them understand how power works by explaining the power transmission journey.

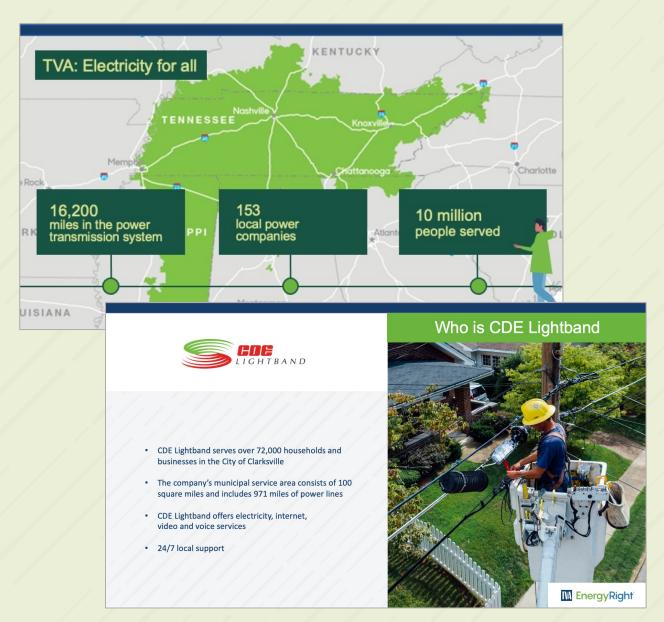
(Slides with interactive trivia questions)





Expand their awareness about power.

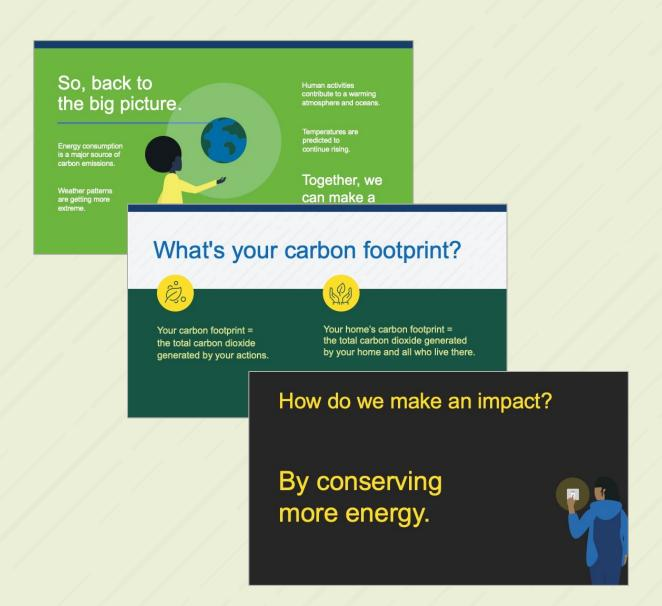
Introduce our region's footprint and the reach of our power grid. Highlight the local partnerships that make it possible to deliver power across the Valley.



Example slide for a local power company

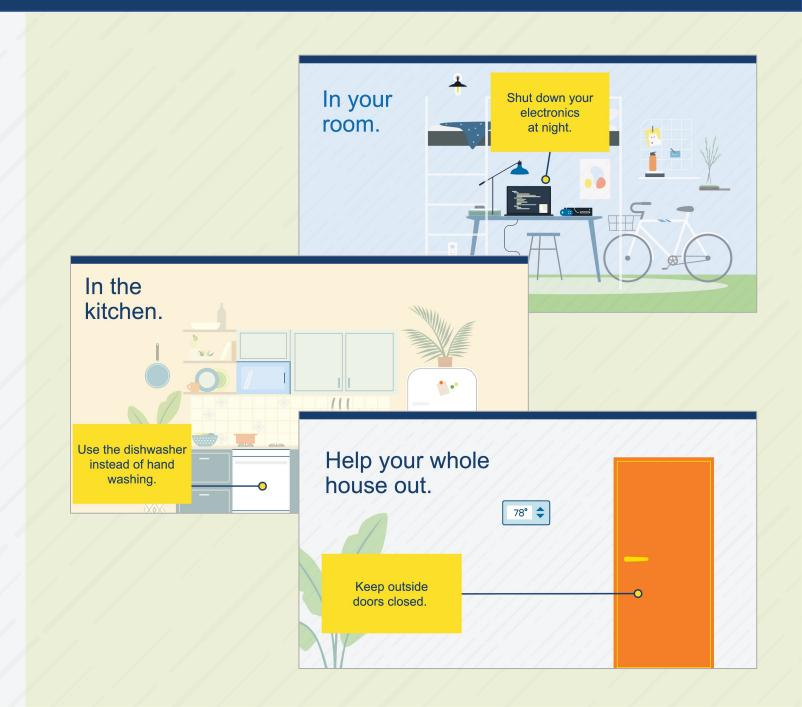
Inspire students to lead change.

Help students understand how they can reduce their individual environmental impact through energy conservation.



Inspire students to lead change.

Explore energy saving tips room by room.



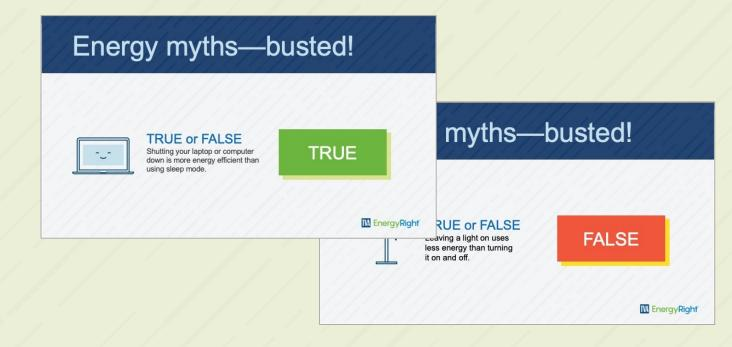
Inspire students to lead change.

Bust energy myths.

(Slides with interactive elements:

True or False)





Educate on home energy use.

Break down how energy use translates to money spent.

Brief overview of an electric utility bill.

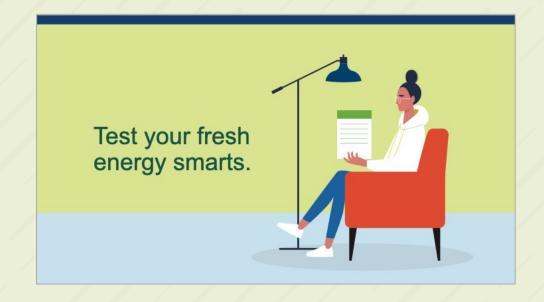
Explain what a kilowatt-hour is and how it's calculated.



Empower students with the information they need to get started.

Challenge students to identify personal lifestyle changes through the survey, introduce the take-home kit and lead them to the website to access resources throughout their journey.

(Slide with interactive element: Survey)





Make a difference, starting at home.

Find more energy tips and advice at EnergyRight.com.